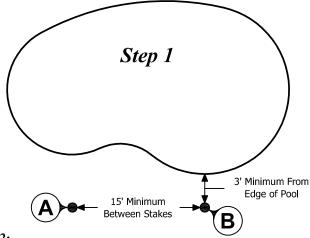
LINER ORDER FORM • FREEFORM MEASUREMENT



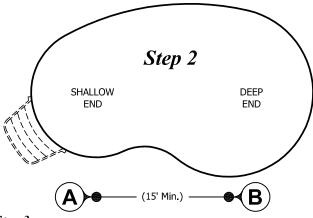
Step 1.

Establish two stakes that are a minimum of 15' apart and at least 3' form the pool edge. Label one of the stakes "A" and the other "B". These stakes will be used as reference points and should be left at the pool sight for a few days because you may need to go back and re-check measurements. (Be sure to pound stakes to ground level before leaving the yard.)



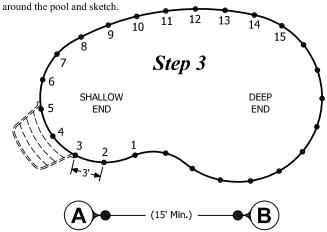
Step 2:

Make a sketch of the pool you are measuring. Label the shallow and deep ends, and note the location of any stairs, swimouts, or cuddle coves on the sketch.



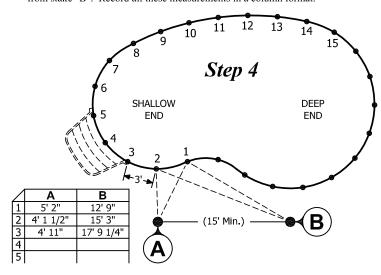
Step 3:

Mark the coping with reference points every 3' around the pool perimeter. Pull the tape straight between the points. Do not lay the tape into the radius.. The last point may not be at a 3' interval. Record that measurement on the drawing. Label each mark with a number and locate these on the sketch. The first mark will be point #1, the second point will be #2, and so on working your way



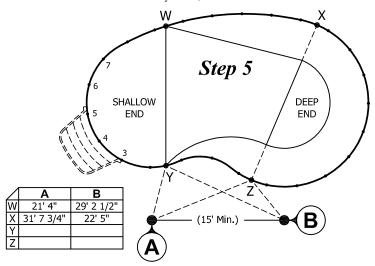
Step 4:

Measurements are needed from each stake to each point on the coping. Start with stake "A" and measure to point #1, record the measurement and proceed to point #2. Record all measurements around the entire pool. Repeat the process from stake "B". Record all these measurements in a column format.



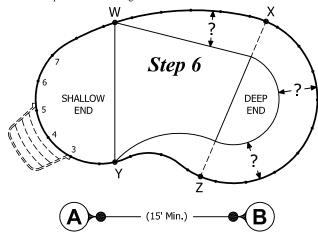
Step 5:

Using the same methods, mark the breakover, and bottom pad points on the coping and label them W, X, Y and Z as shown. Record the measurements from stake "A" and "B". Do this for any stairs, swimouts or cuddle coves as well.



Step 6:

Included on the sketch should be the measurements for the side grades of the hopper and bottom pad width and length.



FREEFORM



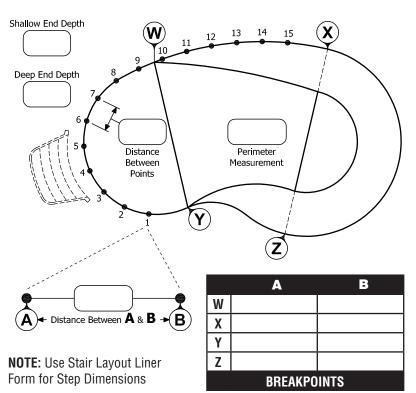
(518) 786-1200 • Fax (518) 786-1476

Orders can be e-mailed to LinerOrder@TheVinyIWorks.com

□ QUOTE
□ REPLACEMENT

□ ORDER
□ NEW POOL

| DATE: | P0#: | | | | |
|--|-------------------|--|--|--|--|
| JOB NAME: | | | | | |
| ORDERED BY | | | | | |
| COMPANY: | | | | | |
| CONTACT: | | | | | |
| ADDRESS: | | | | | |
| CITY/STATE: | ZIP: | | | | |
| PHONE: | _ FAX: | | | | |
| E-MAIL: | | | | | |
| SHIP TO | | | | | |
| NAME: | | | | | |
| ADDRESS: | | | | | |
| | ZIP: | | | | |
| PHONE: | _ FAX: | | | | |
| SHIP VIA: | | | | | |
| | | | | | |
| WALL PATTERN: | Mil: | | | | |
| FLOOR PATTERN: | Mil: | | | | |
| **If mil is not specified, <u>Standard mil</u> will apply** | | | | | |
| □ No Stair □ Steel Stair (Send complete layout w/ order) □ Plastic Stair (□ Radius □ Straight) | | | | | |
| **Indicate wall seam location on drawing** | | | | | |
| LINER ATTACHMENT TO WALL: ☐ Beaded ☐ Multibead | □ Overlap □ Other | | | | |
| FOR OFFICE USE ONLY | | | | | |
| | | | | | |
| DLR: | | | | | |
| ORDER #: | | | | | |
| PRODUCTION #: | | | | | |
| DATE: | | | | | |
| The prompt production and delivery of your liner will depend on the accuracy and co | | | | | |



| A | | В | | |
|----|----|----|----|--|
| 1 | 26 | 1 | 26 | |
| 2 | 27 | 2 | 27 | |
| 3 | 28 | 3 | 28 | |
| 4 | 29 | 4 | 29 | |
| 5 | 30 | 5 | 30 | |
| 6 | 31 | 6 | 31 | |
| 7 | 32 | 7 | 32 | |
| 8 | 33 | 8 | 33 | |
| 9 | 34 | 9 | 34 | |
| 10 | 35 | 10 | 35 | |
| 11 | 36 | 11 | 36 | |
| 12 | 37 | 12 | 37 | |
| 13 | 38 | 13 | 38 | |
| 14 | 39 | 14 | 39 | |
| 15 | 40 | 15 | 40 | |
| 16 | 41 | 16 | 41 | |
| 17 | 42 | 17 | 42 | |
| 18 | 43 | 18 | 43 | |
| 19 | 44 | 19 | 44 | |
| 20 | 45 | 20 | 45 | |
| 21 | 46 | 21 | 46 | |
| 22 | 47 | 22 | 47 | |
| 23 | 48 | 23 | 48 | |
| 24 | 49 | 24 | 49 | |
| 25 | 50 | 25 | 50 | |

The prompt production and delivery of your liner will depend on the accuracy and completeness of this request. No custom liner will be started unless all information is complete. ONLY COMPLETE AND LEGIBLE ORDERS WILL BE PROCESSED! A Vinyl Works order form must be used to be eligible for Liner Guard approved reimbursement.

I hereby authorize Vinyl Works, Inc. to produce, as a special order, a vinyl liner for an inground pool in accordance with the design provided and acknowledge that Vinyl Works, Inc. has not participated in either the design or specifications of this liner and accept full responsibility for the same. I further agree not to hold Vinyl Works, Inc. liable. I will pay in full for any and all claims and expenses that may arise out of the design or use of said special liner.

SIGNED:

Vinyl Works, Inc. ● 33 Wade Road ● Latham, NY 12110 VINYL WORKS LINERS ARE FOR RESIDENTIAL USE ONLY. 2/19