

INTERIOR FINISHESTM **COLLECTION**



www.LegacyEditionPools.com



Dive In!

Using your device, open your camera, hold it over the QR code, and follow the link.



An enhanced content experience awaits on every page!

Legacy Interior Finishes[™] Collection

One of the most important features of your pool is it's interior surface, which is why we offer finishes that provide upscale beauty and peace of mind for years to come. **Our Interior Pool Finishes™ are soft to the touch, resistant to ultraviolet rays and bacterial growth, and custom-manufactured for an exact fit.** They are also far easier to clean than other surfaces, meaning less time working on your pool, and more time swimming in it!

| Style & Color Selection Guide3 |
|---|
| Perfect Seam® Technology4 |
| Bead Color Examples4 |
| Pearluster™ Interior Finishes5 |
| <i>NEW Patterns</i> |
| Classic Collection 12 - 15 |
| Geometric Collection 16 - 23 |
| Contemporary Collection 24 - 30 |
| Renew, Refresh, Remodel 31 |
| Interior Finish Lineup Overview |
| Borderless Patterns & Impressions 34 - 35 |
| Warranty Information Back Cover |

The pool pictures and videos in this brochure have been computer generated. Pool shapes and features may not be 100% accurate. The interior finishes have been enhanced to give the viewer a general feel of how a chosen pattern may look in the pool.





EXCLUSIVE LINER





TABLE OF CONTENTS

Your Decor Options



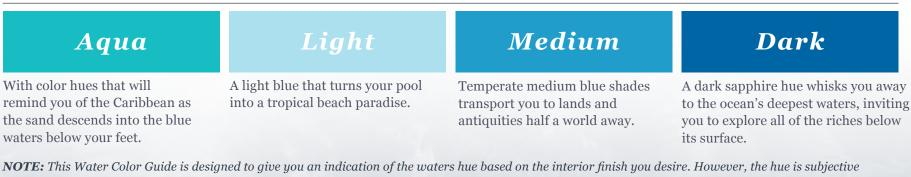
Classic: Pages 12 - 15

3

The classic design originated from the European culture. The Greek and the Roman are the main inspirations of the classic design. Very elegant and ornate, the classic design never goes out of style!


Water Color

Look for our water color guide below each pattern



NOTE: This Water Color Guide is designed to give you an indication of the waters hue based on the interior finish you desire. However, the hue is subjective due to natural sunlight and the surrounding landscape which will affect the water color. Consult your dealer to choose the interior pool finish that will give you the results you are looking for.

COLOR & STYLE SELECTION GUIDE



Geometric: Pages 16 - 23

A geometric pattern is linear, consisting of geometric figures, such as triangles, rectangles, circles and squares. Geometric patterns are found in many places, including art and architecture, and they tend to be symmetrical. This creates a very clean, simple and sophisticated look.



Contemporary: Pages 24 - 30

Contemporary design is rooted in the moment as in this moment, the here and now. Smooth flowing profiles instead of ornamentation. A strong emphasis on line and form — two essentials of good design — gives contemporary style its energy.



Perfection is improving something until it is as flawless as possible.


We have invested in state-of-the-art manufacturing equipment and combined it with time tested sealing methods. This allows us to make an interior pool finish that is as flawless as possible with seams that are less noticeable, strong and water tight!

Our Interior Pool Finishes[™] are the finest made in the market today.



Bead Color


Each of our interior finishes has a bead color companion. For your convenience we've noted bead colors next to each pattern.



4 **PERFECT SEAM® TECHNOLOGY**



DearlusterTM is an additional topcoat that gives your pools interior finish a mother-of-pearl luminance that actually shimmers as it basks in the sun's light. This is the latest in interior pool finish technology. We have 3 PearlusterTM Interior FinishesTM for you to choose from. All beautifully designed for your swimming pleasure.




Dosaic Wav 27 mil


a Stone Marble 27 mil

Oyster Gray Borderless 27 mil


5 PEARLUSTERTM INTERIOR POOL FINISHESTM




⁶ **GEOMETRIC** • clean, simple & sophisticated



CLASSIC • refined, elegant & timeless




⁸ **GEOMETRIC** • clean, simple & sophisticated



CONTEMPORARY • smooth flowing profiles



GEOMETRIC • clean, simple & sophisticated 10



¹¹ **CONTEMPORARY** • smooth flowing profiles

Classic

The classic design originated from the European culture. The Greek and the Roman are the main inspirations of the classic design. Very elegant and ornate, the classic design never goes out of style!




Rialto | Blue Diffusion 27/20 • 27/27 Mil | Black Bead Video contains digitally enhanced content. Hold camera here ▼






¹² **CLASSIC** • refined, elegant & timeless



¹³ **CLASSIC** • refined, elegant & timeless



¹⁴ **CLASSIC** • refined, elegant & timeless



¹⁵ **CLASSIC** • refined, elegant & timeless

Video contains digitally enhanced content. Hold camera here **•**




A geometric pattern is linear, consisting of geometric figures, such as triangles, rectangles, circles and squares. Geometric patterns are found in many places, including art and architecture, and they tend to be symmetrical. This creates a very clean, simple and sophisticated look.





Natural Stone | Quartzite 20/20 • 27/20 • 27/27 Mil | Gray Bead


¹⁶ **GEOMETRIC** • clean, simple & sophisticated





Garnegie | Indigo Arctic 20/20 • 27/20 • 27/27 Mil | Black Bead

¹⁷ **GEOMETRIC** • clean, simple & sophisticated



¹⁸ **GEOMETRIC** • clean, simple & sophisticated

enhance





GEOMETRIC • clean, simple & sophisticated


Garibbean Gold Speckle Borderless

20/20 • 27/20 • 27/27 Mil | White Bead

19


Video contains digitally enhanced content. Hold camera here ▼






Zanzibar | Blue Diffusion 27/20 • 27/27 Mil | Black Bead

²⁰ **GEOMETRIC** • clean, simple & sophisticated



GEOMETRIC • clean, simple & sophisticated 21



²² **GEOMETRIC** • clean, simple & sophisticated



²³ **GEOMETRIC** • clean, simple & sophisticated

Video contains digitally enhanced content. Hold camera here

Contemporary design is rooted in the moment as in this moment, the here and now. Smooth flowing profiles instead of ornamentation. A strong emphasis on line and form — two essentials of good design — gives contemporary style its energy.

Contemporar



Sunburst Azure Mosaic 20/20 • 27/20 • 27/27 Mil | Gray Bead

²⁴ **CONTEMPORARY** • smooth flowing profiles



²⁵ **CONTEMPORARY** • smooth flowing profiles




CONTEMPORARY • smooth flowing profiles

26



CONTEMPORARY • smooth flowing profiles 27



²⁸ **CONTEMPORARY** • smooth flowing profiles



CONTEMPORARY • smooth flowing profiles



³⁰ **CONTEMPORARY** • smooth flowing profiles



A stunning makeover is as simple as replacing your interior pool finish and adding a new entry system. It's very affordable and usually just takes a day or two to complete. Choose from our many beautiful options and enjoy your remodeled, revitalized new pool!



BEFORE

AFTER





NEW ENTRY SYSTEM OPPORTUNITIES Refurbishing your pool's interior? There's no better time to enhance your swimming experience with a new bench, step, sun deck, cove, or other entrance system! Choose from our many options of built-in stairs, Tread-Loc' Steps, or design your own!

LEGACY INTERIOR FINISHESTM COLLECTION & WATER COLOR GUIDE

Aqua

Medium



Bayview Slate White Diffusion 20/20 • 27/20 • 27/27 mil



Devonshire | Sandpebble 27/27 mil

Rialto | Blue Diffusion 27/20 • 27/27 mil

Zanzibar | Blue Diffusion


27/20 • 27/27 mil

Mosaic Wave Borderless 27/27 mil


Oyster Gray Borderless 27/27 mil


LEGACY INTERIOR FINISHESTM COLLECTION & WATER COLOR GUIDE

Dark



20/20 • 27/20 • 27/27 mil





Silver Basalt Borderless

27/27 mil




Vesper | Indigo Arctic 27/20 • 27/27 mil




Black Slate Borderless Brilliant Bahama 27/27 mil 20/20 • 27/20 • 27/27 mil

Grav Granite Borderless



Sea Stone Marble Borderless 27/27 mil

Dark



Carnegie | Indigo Arctic 20/20 • 27/20 • 27/27 mil

Carolina | Indigo Arctic 20/20 mil

20/20 • 27/20 • 27/27 mil



The Interior Finishes[™] in this brochure are representational of actual material but are not an exact match. Always ask your dealer to see an actual sample of the Interior Finish[™] you choose to make certain it meets your expectation.

27/27 mil

www.legacyeditionpools.com

Due to the nature of the material, and various pool angles, it is improbable that floor tiles or pattern repeats will align. This Water Color Guide is designed to give you an indication of the waters hue based on the interior finish you desire. However, the hue is subjective due to natural sunlight and the surrounding landscape which will affect the water color. Consult your dealer to choose the interior pool finish that will give you the results you are looking for.







BORDERLESS PATTERNS: No interest in a tile design? No problem! Your floor pattern can extend all the way up the sidewall. The choice is yours!

IMPRESSIONS - 27 *MIL*: For your pool entry system, we offer "Impressions," a textured slip-resistant print design built for added comfort and safety to this high-traffic area.*

*Impressions material hue may vary slightly in appearance.



Medium



WARRANTIES

Our Legacy Edition Pool finishes carry 20 years of prorated coverage with the first 5 years covered in full, placing it among the best in the industry.

Also, ask your Certified Legacy Builder about the Liner Guard Warranty for even more comprehensive coverage.

SAFETY

Your pool can give you, your family and guests many years of fun and relaxation. Take the responsibility for safety.

Any recreational activity that involves water poses a risk of personal injury. Swimming in an inground pool is no exception. Your awareness and understanding of safety practices and rules pertaining to the use of inground pools can reduce the risk of serious injury.

Read the Pool & Hot Tub Alliance's excellent brochure, "The Sensible Way To Enjoy Your Inground Pool", to learn how to avoid swimming related accidents.

Don't allow diving or jumping in your pool. Remember, alcohol consumption and swimming do not mix. Carefully supervise all the swimmers in your pool, especially small children. They're your responsibility. Always secure your pool from unsupervised and unauthorized use. Make sure signs, stickers and labels are posted and clearly visible and that rescue devices, such as life rings or ropes are nearby.

Swimmers using your pool are your responsibility. Visit http://imperialpools.com/pool-safety-program for understanding of safety practices and rules pertaining to the use of inground pools.









33 Wade Road Latham, New York 12110 www.imperialpools.com



