



THE COVER DOCTORS® PROGRAM

GLI Pool Products' prides itself on always offering the best service to our customers. With our Cover Doctors Safety Cover Repair and Replacement program we have made it even easier to return a cover.

- GLI will provide a box to return your cover for repair or template replacement at no charge.
- GLI will provide all necessary shipping labels to return the cover freight prepaid.
- As always, we offer the fastest turnaround times in the industry and we
 offer this great service year-round with no inconvenient deadlines.

*This program applies to residential size covers only. Box size is 24" x 24" x 42" and will hold up to approximately a 22' x 42' cover size. For larger or commercial size covers, please contact GLI Customer Service at 1-800-448-2343.

TEMPLATE FOR NEW COVER:

- To ensure the most accurate fit, return original cover if available. GLI will
 use the original cover to create the manufacturing specifications for the
 new cover:
 - Note: Old covers can shrink or stretch over time. GLI will take this
 into consideration when measuring your template to ensure the
 most accurate match, however, we cannot guarantee a 100%
 match on all straps. You may have to drill several new anchor
 locations (app. 10%). For best results, please provide overall length
 and width of actual pool on the RA form.
- GLI will provide a quote for the new cover.
- Once we receive a clean PO for the new cover, GLI will manufacture and ship the new cover within 72 hours. Standard freight rates apply.
- All template covers will be discarded at no charge once new cover is manufactured and shipped. If you require original cover to be returned, please request cover to be returned on the "Safety Cover RA Form".

REPAIR COVER:

- All covers will go through a 20 point inspection to ASTM Standards by a qualified Cover Doctors technician to assess if cover is repairable and to determine types of repairs needed.
- All repair covers will be measured and tagged with re-order number for ease of future cover replacement.
- Once a PO for repairs is received, we will perform the repairs and ship cover.
- Standard freight rates apply
- What to expect: Depending on extent of damage and if cover is deemed repairable, average repair costs range from \$250.00 to \$1,000.00.
- If repair cost is over \$300.00, a quote will be provided for the repair as well as a quote for a new cover. If the cover is not repairable, we will ONLY provide a quote for a new cover.

REPAIRABLE ITEMS: FOR IMAGES OF TYPICAL REPAIRS, SEE NEXT PAGE.

- Hole in material:
 - Holes smaller than 4" will be repaired with sewn patch.
 - Holes larger than 4" will be repaired by capping entire square
- Step: Add or remove step
- Drain: Add or cap drain
- Cut-out: Add or cap cut-out
- Chaffing strap replacement
- Webbing replacement
- Snap-hook or D-Ring replacement

NON-REPAIRABLE ITEMS: FOR IMAGES OF TYPICAL NON-REPAIRABLE ITEMS SEE NEXT PAGE.

- Anything that compromises the integrity of the cover meeting ASTM Standards. Covers must be able to hold at least 485 lbs. of weight without failing.
- Examples of non-repairable items:
 - Deteriorating material due to age, chemical damage, excessive weathering, excessive wear, etc.
 - Deteriorating webbing or thread
 - Excessive perimeter coping damage
 - Excessive holes
- All non-repairable covers will be quoted for replacement.

REPAIR AND REPLACEMENT PROCESS

REQUEST RETURN AUTHORIZATION NUMBER AND BOX:

- All covers require a "Return Authorization" number (RA). If you have multiple covers to return, each cover will need its own individual RA number
- Simply fax or email the completed "Safety Cover RA Form" on the backside of this form or call GLI's Customer Service Team to request an RA number.
- GLI will ship a return box with pre-printed return label at no charge within 24 hours of request.

RETURNING THE COVER IN BOX PROVIDED:

- 1. Remove all hardware before shipping cover to GLI. A \$100.00 removal fee will be applied to any cover returned with hardware attached. Clean cover of all debris and let air dry before packing in box.
- Attach RA Card to a Strap on the Cover.
 *If cover is being repaired, please mark all areas of cover that need repaired. Marking your cover with duct tape or white/yellow grease crayon works best (chalk tends to rub off when cover is folded and marks are thus lost.)
- Place cover in box and securely tape and/or band box for shipment.
 Note: Package will be heavy, please ensure box is securely taped and/or banded so it does not open during shipment.
- 4. Affix SHIPPING LABEL to designated area on shipping box.
- 5. Affix RETURN AUTHORIZATION (RA) LABEL to designated area on shipping box.
- 6. Call FedEx at 1-800-463-3339 to schedule a PICK-UP or SHIP with your regularly scheduled FedEx Pick-Up. Freight will automatically be billed to GLI.

IMPORTANT: Do not return "Bungee" type covers. We cannot match strap locations or do repairs on "Bungee" type covers. Bungee covers will require A-B measurements and new anchors will need to be installed.

ADDITIONAL INFORMATION:


- Any cover sent back that is not repaired or replaced will incur a \$100.00 inspection fee.
- Any product shipped to GLI collect or without an RA# will be refused and returned to shipper.

RX: DIAGNOSIS FROM THE DOCTORS


COMMON REPAIRABLE IMAGES FOR REFERENCE

• Step: Add or remove a step.





 Holes smaller than 4" will be repaired with sewn patch.




 Cut-out: Add or cap cut-out



AFTER

 Holes larger than 4" will be repaired by capping entire square




 Drain: Add or cap drain






NON-REPAIRABLE IMAGES FOR REFERENCE

MESH COVERS:



Weave disintegration, dry-rotting, etc.

SOLID COVERS:



Vinyl breakdown (visible scrim), dry-rotting, brittle vinyl, etc.



COVER DOCTORS® SAFETY COVER RA FORM

Please provide the following information for existing (old) cover being returned.

STEP 1: SHIP BOX FOR RA COVER TO			
Name:			
Address:			Phone:
City:	State:		Zip:
STEP 2: DISTRIBUTOR AND DEALER CONTACT INFORMATION			
Distributor Name / Location:			
Distributor Contact:	Email:		Phone:
Dealer Name:			
Dealer Address:			
City:	State:		Zip:
Dealer Email:	Phone:		Fax:
Consumer Tag Name:			
STEP 3: TYPE OF WORK TO BE PERFORMED			
☐ TEMPLATE REMAKE			
☐ REPAIR - Select those that apply (if known): ☐ Holes smaller than 4" ☐ Add Drain ☐ Cho ☐ Holes larger than 4" ☐ Remove Drain ☐ We	affing strap replacement bbing replacement ıp-hook replacement	- Chile (10000 EA)	
Note: If GLI manufactured this cover previously and you have the original PO#, SO# or Serial #, please contact our customer service department with this information. It is not necessary to return the old cover if you can provide the original cover identification.			
STEP 4: POOL SIZE			
		verall Width (at widest point):	
Note: Old covers can shrink or stretch over time. It is very important to provide overall length and width of pool to help us determine shrink factor of your old cover.			
STEP 5: INFORMATION ABOUT EXISTING (OLD) COVER BEING RETURNED			
Cover Size:	Cover Shape:		Color:
Material Type:	■ Mesh		■ Solid
STEP 6: IF RETURNING AN EXISTING COVER FOR A REMAKE, Please indicate what to do with the old cover once the new cover is manufactured			
□ Discard old cover at - NO CHARGE □ Ship old cover back with new cover. A \$30.00 charge will be applied for shipping of old cover.			
Note: If no box is check above, GLI will automatically discard old cover when new cover is complete.			

STEP 7: FAX SAFETY COVER RA FORM TO 330-744-1228 OR EMAIL TO GLI@GLIPOOLPRODUCTS.COM.